

## **OVERVIEWS**



Trek Hampta Pass Trek



Max Altitude

14,010 Ft.





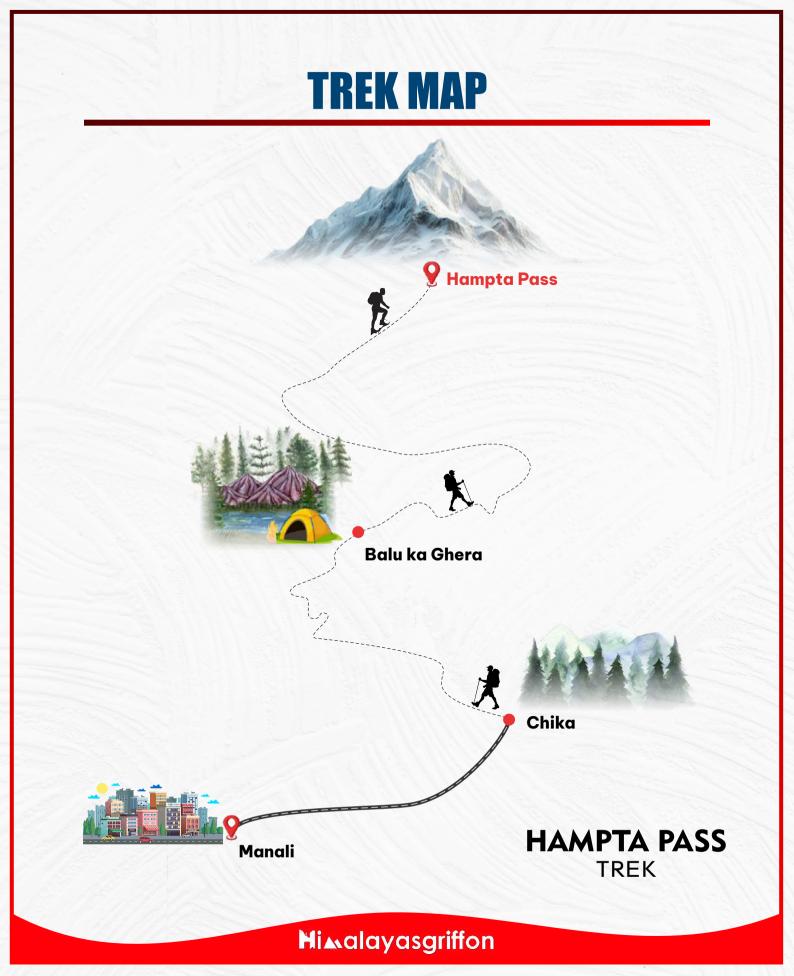












## **SHORT ITINERARY**

DAY-1 Manali To Chika



DAY-2

Chika to Balu Ka Ghera



### DAY-3

Balu Ka Ghera to Shea Goru via Hampta Pass



#### DAY-4

Shea Goru to Chatru & Drive to Chandratal



DAY-5 Chatru to Manali

### **DETAILED ITINERARY**

### Day 1: Manali To Chika



- Travel: Drive from Manali to Jobra (2 hours), then trek to Chika (2 hours).
- Distance: 10 km drive, 2 km trek.
- Elevation: 10,100 fl.
- Highlights: Drive through scenic valleys, trek along the Rani Nallah river, camping at Chika.

### Day 2 : Chika to Balu Ka Ghera



- Trek: 8 km (5-6 hours).
- Elevation: 11,900 fl.
- Highlights: Trek through rocky banks and meadows, cross the Hampta river, camping at Balu ka Ghera amidst mountains and glaciers.



- Trek: 14 km (8-9 hours).
- Elevation: Hampta Pass at 14,100 ft, Sehagoru at 12,900 ft.
- Highlights: Steep ascent to Hampta Pass, breathtaking views from the pass, descent to Sehagoru through snow and rocky terrain.

### Day 4 : Shea Goru to Chatru & Drive to Chandratal



- Trek: 8 km (4-5 hours).
- Drive: 70 km round trip (3-4 hours).
- Elevation: 11,000 fl.
- Highlights: Trek through river crossings and glacial paths to Chatru, drive to the mesmerizing Chandratal Lake, return to Chatru for camping.

### Day 5 : Chatru to Manali



- Drive: 85 km (5-6 hours).
- Highlights: Scenic drive through Atal tunnel return to Manali, end of trek.

## INCLUSIONS

- 1. Food as per menu on the trek.
- 2. Forest Camping charges
- 3. Safety Equipment
- 4. Hiking Equipment
- 5. Trek guide, cook, helpers, and mules for carrying common luggage
- 6. Transportation if Specified in Itinerary
- 7. Accommodation in Tents, or Homestay
- 8. All meals from Lunch on Day 1 to Breakfast on Day 5
- 9. Group Transfers in tampu traveller/bolero & desires
- 10. All logistics and meals during the trek like tents, guide, cook and porters.
- 11. All currently applicable taxes including service tax

## **EXCLUSIONS**

- 1. Meals during road Journeyss
- 2. Any king of Insurance
- 3. Any expense of personal Nature
- 4. Any expense not specified in the inclusion list
- 5. Carriage of personal laggage during the trek
- 6. Any private individual Transfer Cost
- 7. Any kind of personal expenses or optional tours, extra meals and beverages ordered
- 8. Insurance, laundry and phone calls, medical expenses
- 9. Bottled water, soft drinks and alcoholic beverages

## **THINGS TO CARRY**

- \* Woolen cap
- \* Gloves
- \* Neck gaiter
- \* woolen Socks
- \* T-shirts: Quick-dry t-shirts
- \* Backpack & Rain Cover (40-60 Litres)
- \* Trekking Shoes
- \* LED Torche
- \* Water Bottle (1 Litre)
- \* Fleece jacket or down jacket.
- \* Three (Five in Winter) Warm Layers
- \* Two Trek Pants (One Wear & One Carry)
- \* Thermals
- \* Extra Pair of Cloths
- \* Sunglasses

- Sunscreen Lotion (SPF 50/70)
- \* Lip Balm (SPF 30)
- \* Sun Cap, Normal Cap
- \* Synthetic Hand Gloves
- \* Three pairs of Socks
- \* Raincoats / Ponchos
- Plastic Cover (for wet cloths)

## **RENTAL EQUIPMENT PRICES LIST**



## **HOW TO REACH**

#### 🛪 By Air :-

- Nearest Airport: Bhuntar Airport (Kullu-Manali Airport) (~50 km from Manali).
- \* Flights Available From: Delhi, Chandigarh.
- \* From Bhuntar to Manali: Take a cab or local bus (~2-hour drive).

By Train:-

- Nearest Major Railway Station: Chandigarh Railway Station (~290 km from Manali).
- From Chandigarh to Manali: Take a bus or taxi (~8-10 hours drive).

'🗬' By Road:-

\* From Delhi: 550 km | 12-14 hours by bus or taxi.

\* From Chandigarh: 290 km | 8-10 hours by bus or taxi.

**Bus Services:** 

Regular HRTC, HPTDC, and private Volvo buses operate from Delhi, Chandigarh, and other cities to Manali.

Overnight Volvo buses from Delhi are a popular option.

### WHY YOU SHOULD BOOK WITH HIMALYAS GRIFFON



India's Biggest & Safest Trekking Community



5 star trek/trip experience



Professional team & fun loving trek/trip leaders, guides



High quality tents, sleeping bags & other equipments



Organising treks for more than 20,000+ travelers every year



Suitable for solo, group of friends & couples



Certificate & trek/trip badge



Safe for Solo Women Travellers



Delicious & hygienic meals throughout the trek/trip

## **TREK ATTRACTION**




**HAMPTA PASS** 




#### **CHIKKA CAMPSITE**







**CHANDRATAL LAKE** 



#### **BALU KA GHERA**



INDRASAN AND DEO TIBBA PEAKS

**Hi** alayas griffon



JOBRA



#### **SHEA GORU**



LAHAUL-SPITI VALLEY VIEWS

### **PACKAGE COSTS**





PER PERSON

5 DAYS/4 NIGHTS

## **PAYMENT POLICY**

- \* Pay Rs. 1000/- per head to reserve your seat.
- Rest Remaining amount should be payed a 2 day before Trek started.
- \* Remaining amount is recieved on the date of arrival.

## **DOCUMENTS REQUIRED**

\* Government Issued Identity

(Aadhar/License)

- \* Personal And Guardian Contact Number
- \* A Sign Consent Letter Registration Fees And Email
  Address

## **PAYMENT MODE**

- Account : himalayasgriffon Account number : 50200060859265 **IFSC Code** : HDFC0009291 Branch

  - : CLOCK TOWER DEHRADUN

Booking amount Rs.1000/- per person in Advance remaining on Arrival







### **PAYMENT NUMBER :** 91+7310891845

Scan QR to pay

HIMALAYAS GRIFFON DEHRAD | TID: 99761354



Customers can scan the QR with any BharatQR/UPI enabled app









# **REACH US AT**

### Mimalayasgriffon Hampta Pass Trek

Follow us on () himalayasgrittar



booking himalayasgriffon com



www himalayasgriffon com



91 7618511100 91 7505227742

